² Vista











Change Your Perspective

Experience Class A style and comfort in a whole new way. The 2012 Winnebago® Vista® packs value, functionality and beauty in an exceptionally priced motor home that you will simply love to drive.

All five floorplans offer versatility and plenty of space, so you can choose the Vista that is perfect for you and all your friends and family:

- Like flexibility? The 26P offers our spacious dinette, or choose the Comfort Sofa Sleeper with two pedestal tables and the available Euro chair with built-in footrest—new for 2012.
- Elegant dining? The available extendable table with the graceful buffet and 42" LCD

TV is highlighted in the 30T's triple slideout configuration.

- Kids? Bring them along and enjoy the bunk beds and U-shaped dinette that make up the familyfriendly 32K.
- Master bath? The 35F offers a guest-bath midcoach and a private master bath in the rear, along with the extendable sectional sofa in the spacious lounge.
- Love to entertain? The dual sofas and 42" LCD TV make inviting guests for movie night easy; or you can choose to add the available computer workstation and an additional 32" LCD TV in the 36D.

See the sights in the 2012 Winnebago Vista—you'll be glad you did.



Recognized Quality The RV Dealers Association bestows its annual Quality Circle Award based on dealer ratings to the manufacturers that provide exceptional products, service and support. Only one manufacturer has received this honor for sixteen consecutive years: Winnebago Industries.®

Why Vista?

- Exceptionally priced Class A coach
- Floorplan variety ranging from 26' to 36'
- Available Ultraleather[™]
- Swivel cab seats
- MCD American roller shades
- Queen-size walk-around bed
- PowerLine[®] energy management system
- Lighted exterior compartments

ABCs – Vista Style

Automotive Styling

You deserve maximum comfort and styling. The Winnebago Vista cab seats wrap you in comfort, can swivel to face the lounge, and are available in plush Ultraleather. You will make an impression as you drive by with stylized aluminum wheels (35F/36D).

Bon Appétit

A well-appointed kitchen provides you with the space and amenities needed to prepare everything from a simple sandwich to a gourmet meal. A three burner range-top with storage below, microwave oven, plentiful cabinetry and our hallmark—fully extendable drawers that maximize storage space—give you everything you need in the kitchen. If you desire, add the Interior Upgrade Package and you will enjoy a contemporary kitchen backsplash, range and sink covers, raised-panel refrigerator door insert, and a flip-up countertop extension (NA36D) for added counter space.

Contented Relaxation

The private bedroom offers sweet slumber with its walk-around queen bed, available LCD TV, and plentiful wardrobe space. Kids will make full use of the bunk beds (32K) that are available with LCD monitors and DVD players. The Comfort Sofa/Sleeper (available on 26P, 30T, and 36D) and a convertible dinette offer additional sleeping space for overnight guests.



Best in Class

See how Winnebago Industries takes motor home design and function to the next level, and why we've earned the right to be called the Most Recognized Name in Motor Homes.[®]



Plan Your Day Spread out the paper and enjoy a cup of coffee at the *Hoop Base Chair and Desk* (available 36D). The chair can be moved to your favorite spot when the coach is parked.



Versatility All sofa beds are not created equal. The *Comfort Sofa Sleeper* is wrapped in durable Ultraleather and easily converts to a spacious bed with a self-inflating mattress so cozy, your guests won't want to leave. (NA 32K, 35F)



SmartSpace™ Our SmartSpace design philosophy shines in the well-appointed galley; Drawers are sized to maximize storage and open wide on full-extension slides for easy access.



Keep In Touch The optional Dash Workstation is a great place to catch up on emails or write a letter.



Go Big Gather around the TV in the *Extendable Sectional Sofa* that expands to seat the entire family (35F).



Convenient Control Staying on top of key systems is a snap with the OnePlace* Systems Center, which provides a single monitoring point so you can get down to the business of having fun more quickly.



Let There Be Light or Shade With our smoothly retracting *MCD American Duo*[®] Solar/Blackout Roller Shades you can control just how much light and privacy you want — no matter the time of day. MCD American Solo[®] shades come standard.



Bring It We

redesigned the 35F and 36D exterior storage compartments for 2012, increasing the openings by four inches, allowing for better access and more storage space to bring whatever your heart desires.



Other motor homes employ tank monitors with probes that can corrode; our *TrueLevel™ Tank Monitor System* harnesses sonar technology to provide accurate readings every time.

Technology

WINNEBAGO GoWinnebago.com GoWinnebago.com is your resource for web-exclusive content and all the details you can't fit in a brochure!

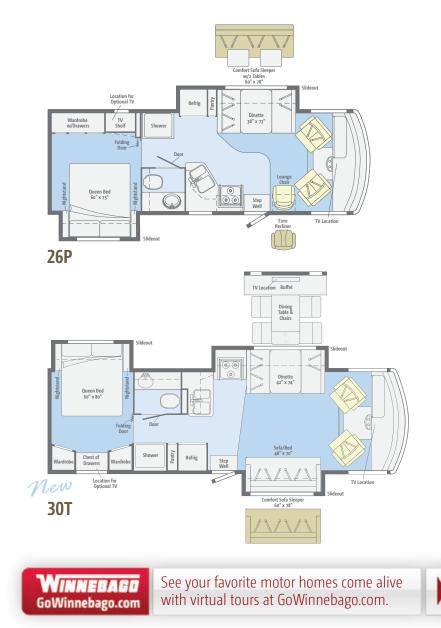


Floorplans

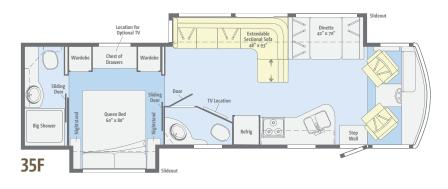
Dimensions shown are for sleeping space only and may vary due to styling differences. Dashed lines denote overhead storage areas. Floorplans and specifications are also available online at **GoWinnebago.com**.



Fit For You With five floorplans ranging from 26' to 36', there is a Vista to fit your family. Every model offers a private bedroom with a queen bed. You'll have plenty of room for guests, with features such as the extendable sectional sofa on the 35F, dual-facing sofas on the 36D and dinettes.









Specifications

CHASSIS

Ford[®] F53 Chassis 362-hp 6.8L Super Duty V10 SEFI Triton[®] engine, TorqShift[™] 5-speed automatic transmission w/tow/haul, 175-amp. alternator

Hydraulic brakes w/ABS

Trailer Hitch⁶ 5,000-lb. drawbar/500-lb. maximum vertical tongue weight

7-pin connector Stainless steel wheel liners (26P, 30T, 32K) Stylized aluminum wheels w/22.5" tires (35F, 36D)

OPTIONAL EQUIPMENT Automatic hydraulic leveling jacks

CAB CONVENIENCES

Cab Seats armrests, lumbar support and multi-adjustable slide/recline/swivel

AM/FM stereo w/CD player Chassis/house battery radio power switch Power steering w/tilt wheel

Cab wraparound curtain

Cruise control

12-volt powerpoints

Map lights

Sunvisors

C.B. wire prep

Manually adjustable mirrors w/convex

OPTIONAL EQUIPMENT Rearview monitor system w/color camera, one-way audio and color LCD monitor Sideview video camera system (requires

earview monitor system)

Power mirrors w/defrost

6-way power driver seat

Dual-speed defroster fans AM/FM stereo w/CD/DVD player, input jacks, remote and alarm clock

Dash workstation

INTERIOR

32" LCD TV (NA 36D) 42" LCD TV (36D)

Amplified digital TV antenna system Key-activated slideroom master lock switch

Satellite system ready

MCD American Solo® blackout roller shades (lounge, dinette, bedroom) Mini blinds (galley) OnePlace® systems center Roof vent (lounge) Powered roof vent (bath) Tinted windows

OPTIONAL EQUIPMENT 42" LCD TV w/dining table/buffet (30T) 32" LCD TV (36D)

Tinted, dual-glazed thermo-insulated windows

MCD American Duo[®] solar/blackout roller shades (lounge, dinette, bedroom)

Powered ventilator fan (lounge)

Vinyl floorcovering (excludes cab, slideroom floor and bedroom) (26P, 30T, 32K)

Satellite dish antenna w/remote control extender

Interior Upgrade Package soft vinyl ceiling, galley backsplash, Dream Dinette[™] dining table, range cover, 2 sink covers, raised-panel refrigerator inserts, 2 throw pillows, flip-up countertop extension (26P, 30T, 32K, 35F)

GALLEY

Thermo-formed laminated countertops 2-door refrigerator/freezer Microwave oven (26P, 30T, 32K) Vented range hood (26P, 30T, 32K) Microwave oven w/range fan (35F, 36D) 3-burner range top w/storage below

OPTIONAL EQUIPMENT

3-burner range w/oven Microwave/convection oven (26P, 30T, 32K) Microwave/convection oven w/range fan (35F, 36D)

BATH

Thermo-formed laminated countertop Flexible showerhead Textured glass shower door Skylight

BEDROOM

Innerspring mattress Bedspread, pillows and shams Storage area below bed Bunk beds w/foam mattresses, mattress covers and privacy curtains (32K)

OPTIONAL EQUIPMENT 2 DVD players w/8.5" LCD monitors and headphones (32K bunk beds) 19" LCD TV w/cable wall input

EXTERIOR

Premium high-gloss sidewall skin Automatic entrance door steps Mud flaps Porch light Lighted storage compartments

OPTIONAL EQUIPMENT Lower front protective mask (w/full-body paint only)

Powered patio awning

Ladder

Entertainment Center AM/FM stereo, CD player, remote, AC duplex, DC receptacle, removable TV table, speakers and lockable compartment (26P, 30T, 32K)

Entertainment Center 32" LCD TV w/remote, AM/FM stereo w/DVD player w/remote, speakers (35F, 36D)

HEATING & COOLING SYSTEM

14,800 BTU roof-mount air conditioner (26P, 30T)

Two high-efficiency roof-mount air conditioners w/energy management system (32K, 35F, 36D)

30,000 BTU low-profile furnace (26P, 30T) **35,000 BTU low-profile furnace** (32K)

40,000 BTU low-profile furnace (35F, 36D)

OPTIONAL EQUIPMENT A/C heat pump (26P, 30T) Two high-efficiency A/C heat pumps (32K, 35F, 36D)

ELECTRICAL SYSTEM

AC/DC load center, 45-amp. converter/ charger (26P, 30T)

AC/DC electrical distribution system, 45-amp. converter/charger (32K, 35F, 36D)

30-amp. power cord

PowerLine® energy management system (32K, 35F, 36D)

4,000-watt Cummins Onan® MicroQuiet[™] **gas generator** (26P, 30T)

5,500-watt Cummins Onan Marquis Gold[™] **gas generator** (32K, 35F, 36D)

2 deep-cycle Group 24 batteries

Battery disconnect system (chassis and coach)

Automatic dual battery charge control Auxiliary start circuit

Exterior TV jack and AC duplex receptacle

OPTIONAL EQUIPMENT 50-amp. power cord, shoreline/generator automatic changeover switch (32K, 35F, 36D)

1,000-watt AC/DC inverter w/remote panel

PLUMBING SYSTEM

Service Center color-coded labels, cable TV input, pressurized city water hookup w/diverter valve, drainage valves, portable satellite dish hookup, power cord, 10' sewer hose

6-gallon LP water heater

Heated holding-tank compartment

Permanent-mount LP tank w/gauge

On-demand water pump

Winterization Package water heater bypass valve and siphon tube

OPTIONAL EQUIPMENT

Exterior wash station w/lighted pump switch

6-gallon 110V/LP water heater w/motoraid

SAFETY Seat belts

Child seat tether anchor (forward facing dinette bench) LP, smoke and carbon monoxide detectors 10 BC fire extinguisher Ground fault interrupter High-mount brake lamp

WARRANTY⁷

12-month/15,000-mile basic limited warranty⁸

36-month/36,000-mile limited warranty on structure $^{\scriptscriptstyle 8}$

10-year limited parts and labor warranty on roof $skin^{\rm 8}$

- The height of each model is measured to the top of the tallest standard feature and is based on the curb weight of a typically equipped unit. The actual height of your vehicle may vary by several inches depending on chassis or equipment variations. Please contact your dealer for further information.
- Vista floorplans feature a wide-body design-over 96". In making your purchase decision, you should be aware that some states restrict access on some or all state roads to 96" in body width. Before making your purchase decision, you should confirm the road usage laws in the states of interest to you.
- 3 The load capacity of your motor home is designated by weight, not by volume, so you cannot necessarily use all available space when loading your motor home.
- 4 Capacities are based on measurements prior to tank installation. Slight capacity variations can result due to installation applications.
- 5 Capacities shown are tank manufacturer's listed water capacity (W.C.) Actual filled LP capacity is 80% of listing due to overfilling prevention device on tank.
- 6 Actual towing capacity is dependent on your particular loading and towing circumstances which includes the GWWR, GAWR, and GCWR, as well as adequate trailer brakes. Please refer to the Operator's Manual of your vehicle for further towing information.
- 7 See separate chassis warranty.

8 See your dealer for complete warranty information.

NA Not Available

Not all items available in combination. See dealer for details. Winnebago Industries[®] continuing program of product improvement makes specifications, equipment, model availability, and prices subject to change without notice. Comparisons to other motor homes are based on the most recent information available at printing.

Weights & Measures	26P	30T	32K	35F	36D
Length	26'11"	30'11"	33'	35'3"	36'3"
Exterior Height ¹	12'1"	12'2"	12'3"	12'5"	12'5"
Exterior Width ²	8'5.5"	8'5.5"	8'5.5"	8'5.5"	8'5.5"
Exterior Storage ³ (cu. ft.)	54.0	78.4	84.8	130.5	137.0
Awning Length	11'6"	17'	13'	16'	18'
Interior Height	6'8"	6'8"	6'8"	6'8"	6'8"
Interior Width	8'0.5"	8'0.5"	8'0.5"	8'0.5"	8'0.5"
Freshwater Capacity w/Heater ⁴ (gal.)	60	84	76	80	74
Holding Tank Capacity - Black/Gray ⁴ (gal.)	43/38	41/42	46/58	41 & 21*/51	48/45
LP Capacity⁵ (gal.)	18	18	18	18	18
Fuel Capacity (gal.)	80	80	80	80	80
GCWR ⁶ (lbs.)	26,000	26,000	26,000	26,000	26,000
GVWR (lbs.)	16,000	18,000	20,500	22,000	22,000
GAWR - Front (lbs.)	6,500	7,000	7,000	8,000	8,000
GAWR - Rear (lbs.)	11,000	12,000	13,500	15,000	15,000
Wheelbase	158"	190"	208"	228"	242"

Take a Tour

We're proud of our processes, state-of-the-art facilities and the people who make Winnebago Industries number one. We invite you to visit our complex in Forest City, Iowa, for a first-hand look at the dedication and technology behind every motor home we build.

* The 35F uses separate black tanks for each bathroom

NO SHORTCUTS – NO COMPROMISES

The crowned, one-piece **fiberglass roof** is backed by a 10-year limited partsand-labor roof skin warranty. Fiberglass offers superior strength and durability over less attractive rubber roofs found on so many competitive models that can streak and degrade over time.

Durable, lightweight **Thermo-Panel®** sidewalls combine fiberglass, high-density block-foam insulation and the inner wall surface with aluminum support structures.

Metal substructures secure cabinets and appliances to add safety and stability.

An **electrodeposition coating** helps protect critical steel components.

Specially engineered **interlocking joints** connect the floor, sidewalls and roof into a cohesive unit.









You can compare features. You can compare styles. But when it comes to quality construction, there is no comparison. Only motor homes manufactured by Winnebago Industries harness the legendary strength and durability of our SuperStructure^{*} construction process—a process we've been perfecting for more than 50 years.

SuperStructure means a solid framework, steel and aluminum substructures and components built in-house to our exacting standards. It means managing each detail to ensure the integrity and quality of every coach. It means barcoding parts to save time and frustration during service and running every coach through a highpressure leak test before it leaves the factory.

Where other manufacturers cut corners, SuperStructure ensures the features you can't see are treated with the same care as the ones you can. When you buy a Winnebago motor home, you are getting a coach that is built for you—and built to last.

Exteriors



Choose from standard or deluxe graphics or customize your look with one of four full-body paint options.



STANDARD GRAPHICS

Choose from three fabric collections and two cabinet woods with satin nickel hardware.

Fairfax Soothing blend of chocolate and cream tones – clean and peaceful.



Hearthstone Warm and comfortable palette that creates a safe haven with traditional stripe accents.





Silver DELUXE GRAPHICS



DELUXE GRAPHICS





Espresso FULL-BODY PAINT



Cayenne FULL-BODY PAINT











Driftwood

Wall Board

Carpet



Mineral Geode

Countertop

Saddle FULL-BODY PAINT



Pearlstone FULL-BODY PAINT Ultraleather

Main



Forest Cherry

Coffee-Glazed Vienna Maple

Fabrics and carpets may change without notice or obligation.



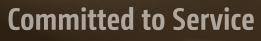
Don't Miss Out

Caravans, rallies, local and state events, and exclusive RV travel benefits can all be yours as a WIT Club member – and you can meet like-minded folks that possess the same enthusiasm for traveling this wonderful nation of ours. It's a great way to make your Vista a way of life. Learn more about the Winnebago-Itasca Travelers Club at WITclub.com.



Members enjoy:

- Caravans and Rallies
- Local and State
 Group Activities
- RV Travel Benefits



We back our motor homes with best-in-class support both before *and* after the sale:

- 12-month/15,000-mile basic limited warranty
- 36-month/36,000-mile warranty on structure
- 10-year standard limited parts-and-labor roof skin warranty
- Complimentary 24-hour roadside assistance program
 - RV Technical Assistance Hotline
 - RV Service Appointment Assistance
 - Emergency Trip Interruption
 - Emergency Message Service
 - Nationwide Trip Routing
 - Fee-Free Travelers Cheques



- TripSaver Fast Track Parts guarantees that in-stock warranty parts ship directly to your dealer within 24 hours
- National dealer service network



NYSE: WGO GoWinnebago.com



Premium Roadside

Assistance

THE MOST RECOGNIZED NAME IN MOTOR HOMES*

For Sales and Service Information Contact:



©2011 Winnebago Industries, Inc. Printed in USA

