SPORTSCOACH® | CROSS COUNTRY®



Stand Out like no one else.





EXPRESSIGNATION OF THE PROPERTY OF THE PROPERT

Part of your desire to move up to a diesel is that it gives you a whole new array of features that makes it abundantly clear you're part of the "club". This is where the Cross Country shines, rewarding you with residential-style furniture, space-expanding slide-outs and features usually associated with higher-priced coaches.

For example, the fully automatic leveling jacks enable you to level the coach with the touch of a button. And because it's Sportscoach, you can enjoy it all without the sticker shock!

New for 2007, Cross Country comes with a one-piece windshield. It perfectly matches our exclusive Site Rite™ dash that angles downward at the windshield. Together, they provide a clear, unobstructed view of the road with reduced front blind spots. All from a cockpit that makes driving Cross Country a distinct pleasure.



Satellite radio is a new option for 2007. Enjoy over 100

channels of music, sports, news, talk and comedy. Available any time, anywhere and with no commercial interruptions.



The 27-inch, flat screen TV and combo VCR/DVD player are your invitation to kick back and enjoy your favorite shows and movies. It's a great escape from the ordinary.

The soft and luxurious Flexsteel® captain's chairs are easily customized to your liking. Plus, the three-point seat belt shoulder harness is integrated into the seat back for improved safety and comfort.



Whether it's a campsite overlooking a national landmark or a secluded spot in the mountains, your motorhome should give you every excuse to pamper yourself — and favorably impress your friends. Cross Country is all too willing to comply. It's the perfect getaway vehicle.

Step into the galley area, and you'll think you're in a luxury residential kitchen. That's because you'll find deluxe features like a designer countertop, premium faucet with detachable sprayer plus an optional convection microwave oven. Magnificent in every

Expand your kitchen countertop and storage space with the pull out peninsula on the 382 DS.



- To give you the look and feel of home, we designed the bathroom with residential-style features like a china toilet, spacious shower
- 🏶 with glass enclosure, a large vanity mirror with medicine cabinet
- 🏶 and premium faucets.



- & After a busy day with friends and family, relax in the luxurious bedroom suite with all the comforts of home.
- & Cross Country from Sportscoach makes it easy to live the good life with ample wardrobe storage, an available
- flatscreen television, and plush décor treatments.



is an industry first. It provides up to 10 inches of additional headroom around the bed. So, you can enjoy easier access to the wardrobe with no stubbed toes or your head bumping the ceiling.

FLOORPLAN OPTIONS

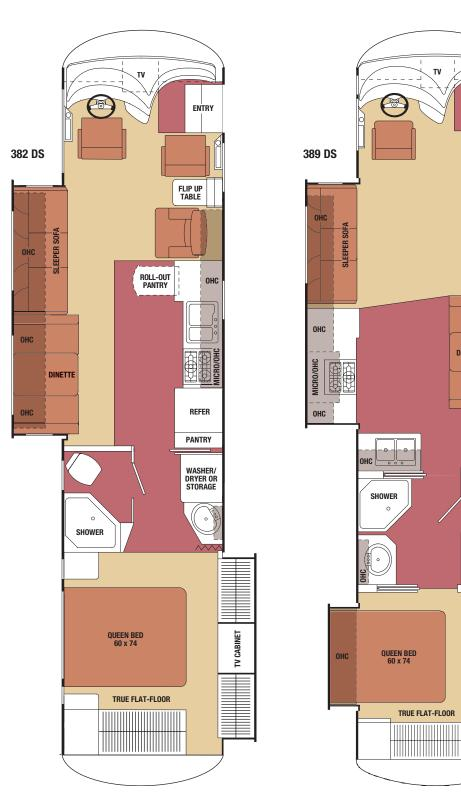
WOOD OPTIONS

WELBECK BIRCH —



----- LEGACY GLAZED BIRCH





DECOR OPTIONS

BANDOLEER SAFFRON







COLOR SCHEMES







PARTIAL PAINT OPTIONS







ready to take on any Hill 1414 1516



Enioving real, diesel-driven outdoor adventures calls for a motorhome that meets — or exceeds the challenges of the open road and the campsite. **Cross Country does.**

Sturdy foundation.

Cross Country rides on the Thoroughbred™ Performance Platform, developed by Sportscoach® and Freightliner™. The platform starts on a laser-leveled stage to ensure a true and level surface for a much more precisely assembled coach. Plus all steelwork has a weather-resistant finish. This results in the best performance and durability in its class.

Superior construction.

We go the extra mile to make sure each coach is sturdy and dependable. Cabinets are mounted into steel backers instead of paneling. Each windshield is installed with automotive adhesive and sealant. Plus. electrical wires are grouped in a color coded automotive wiring harness for safety, and ease of service.

Rigorous testing.

All water, gas and electric lines are multiple tested well beyond RVIA (Recreation Vehicle Industry Association) code requirements. In addition, each coach undergoes a 57-point inspection, plus extensive rain booth and road testing to make sure your coach is ready for all your adventures.



suspension provides a comfortable ride with reduced body roll.

Dual side fuel fills allow

of the coach for added

convenience.

refueling from either side




engine boasts 300 hp and 600 lb.-ft. of torque for the feel of power you expect in a diesel motorhome.



eliminate "bump



cut enables superior maneuvering in



standard CALLA

300 HP Cummins Diesel Engine Radial Tires

Fully Automatic Hydraulic Leveling Jacks Chassis Air Suspension Freightliner XC Chassis Air Brakes

BODY CONSTRUCTION/EXTERIOR

Fuel Fills on Both Sides Automotive Undercoating Stainless Steel Wheel Inserts Front and Rear Mud Flaps Power Entrance Steps Rubber Entry Step Treads Laminated Floor and Laminated

2-inch Sidewalls Aluminum Compartment Doors TPO Roof Material Towing Hitch Patio Awning Exterior Grab Handle Air Horn Heated Exterior Mirror with Remote Roof Ladder Rear Rock Guard Front and Rear Fiberglass Caps Exterior Graphics Package Panoramic One-Piece Windshield

OPTIONS

Slide-Out Awning—Bedroom Slide-Out Awning—Coach Window Screen Solar Protection Package Dual Pane Windows

COCKPIT

impressive and help provide

a smooth, comfortable ride.

Deluxe Manual Pilot Seats with Integrated 3-Point Seat Belts Telescoping Tilt Steering Wheel Cruise Control Dash Air Conditioning Auxiliary Driving Lights Defroster Fans Deluxe Sun Visors Rear Vision Camera

APPLIANCES AND ACCESSORIES Large Double Door Refrigerator with

Freezer Shelf and Refrigerator Light 3-Burner Range with 21-inch Oven Monitor Panel Microwave Oven 27-inch Flat Screen Television VCR/DVD Player Combo TV Antenna and Rotor Package Prewired for Satellite Dish Cable TV Jacks (exterior and interior) TV Cabinet in Bedroom AM/FM Stereo with CD Player Sirius Satellite Radio Ready Phone Jack

Washer/Dryer Ready

OPTIONS Satellite Radio 20-inch Flat Screen Television—Bedroom Refrigerator with Ice Maker Convection Microwave Oven with Cooktop

Designer Oil Rubbed Hardware

Raised Panel Cabinet Doors Residential Metal Drawer Glides Techwood Drawer Sides Solid Surface Edge Countertop Silverware Drawer Linoleum Flooring in Kitchen and Bath Pleated Shades Throughout Safety Glass Windows Padded Vinyl Ceiling Love Seat (389 Doorside) Swivel Seat (382 Doorside) Stanford Innerspring Booth Dinette Oueen Bed Deluxe Innerspring Mattress Headboard, Bedspread and Pillow Shams Windshield Privacy Wrap Folding Step-Well Cover

Owner's Information Guide

Wood Floor CSA Upfit* *Mandatory For All Canadian Provinces

ELECTRICAL SYSTEMS AND LIGHTS

55 Amp, 110/12-Volt Power Converter 5.5 kw Diesel Generator Auxiliary Batteries Coach and Chassis Battery Disconnect 50 Amp Detachable Power Cord 120V Energy Management System Two GFI Circuits Outside Receptacle Two Patio Lights

OPTIONS

7.5 KW Diesel Generator 1200 Watt Inverter

HEATING, VENTS AND AIR CONDITIONING

Low Profile 13,500 BTU Ducted Roof A/G Front Prewired for Rear Roof Air Conditioner In-Floor Ducted Heat 40,000 BTU E.I. Furnace

OPTIONS

Fantastic 3-Speed Roof Vent Low Profile 13,500 BTU Ducted Roof

PLUMBING AND LP SYSTEMS

Demand Water Pump

175 lb. LP Tank

Premium Kitchen Faucets Porcelain Toilet One-Piece ABS Shower Surround Glass Shower Door Skylight Over Shower Power Bath Vent 10-Gallon Gas/ Electric Water Heater Pump Switch at Termination

SAFETY

Emergency Start Switch LP Leak Alarm Smoke Detector Carbon Monoxide Detector Fire Extinguisher

EXTERIOR PAINT OPTIONS

Smoked Cocoa Aztec Gold

PARTIAL PAINT OPTIONS

Smoked Cocoa Quicksilver Aztec Gold

INTERIOR DÉCOR OPTIONS Bandoleer Saffron

Monte Cristo Mink Parkview Pewter

WOOD COLOR OPTIONS


Welbeck Birch Legacy Glazed Birch

specifications


	000000000000000000000000000000000000000	382 DS	389 DS	
	Chassis	Freightliner	Freightliner	
	Chassis Model	XC	XC	
	Engine Horsepower	300	300	
	Wheel Base	228"	242"	
	Rear Axle Ratio	4.78	4.78	^^^^
	Tire Size	235/80R 22.5	235/80R 22.5	
**	GVWR (lbs.)	26,000	26,000	^^^^
**	CW (lbs.)	23,075	22,955	^^^^
	GAWR Front (lbs.)	9,350	9,350	^^^^
	GAWR Rear (lbs.)	17,500	17,500	^^^^
**	GCWR (lbs.)	30,000	30,000	^^^^
	Exterior Length	38' 2"	38' 2"	^^^^
	Exterior Height*	12'	12'	^^^^
000	Exterior Width	8' 6"	8' 6"	
000	Sleeping Capacity	5	5	
	Interior Width	96"	96"	0000000
	Interior Height	79"	79"	^^^^
	Fuel Capacity (gal.)	90	90	^^^^
	Alternator Amps	160	160	
	Fresh Water Capacity (gal.)	82	82	
	Grey/Waste Water Capacity (gal.)	51/46	51/46	^^^^
	Water Heater Capacity (gal.)	10	10	0000000
	LP Gas Capacity (lbs.)	174	174	0000000
000	Furnace Rating BTU	40,000	40,000	0000000
			+ + + + + + + + + + + + + + + + + + +	


^{*} includes clearance for roof A/C














owner_. PRIVILEGES 1

Assuring a positive ownership experience through Industry leading Customer Service support.

Sportscoach customers are backed by the most technologically advanced service support system in the RV industry. Through our Service Support Center located at www.sportscoachrv.com, our customers have immediate access to product service information, warranty coverage information, dealer locations, and much more.

In addition, our experienced team of dedicated service and parts personnel are trained and equipped to exceed your needs and expectations. Easily accessible through our toll-free Service Support Hotline (800-453-6064), we are available for our customers when you need us, including after-hours with our 24/7 Emergency Assistance Hotline.

Whenever or wherever you travel, rest assured that your Sportscoach is backed by our hassle-free comprehensive limited warranty and a team of professionals prepared to assure a positive ownership experience.





A DIVISION OF COACHMEN RV COMPANY. L.L.C.

©2006 Coachmen Recreational Vehicle Company, LLC SC-48 11/06

All information contained in this brochure is believed to be accurate at the time of publication. However, during the model year, it may be necessary to make revisions and Sportscoach reserves the right to make all such changes without notice, including changes in prices, colors, materials, equipment and specifications, as well as the addition of new models and the discontinuance of models shown in this brochure. Therefore, please consult with your Sportscoach dealer and confirm the existence of any materials, design or specifications that are material to your purchase decision.