


# STEALTH 2020 READY FOR ANYTHIN

# TONGUE PULL SERIES

CART



# MOCHA INTERIOR 9,108 LBS

FQ2916

SHOWN WITH CARPET KIT AND 39" TV WITH BRACKET OPTION



WALK-AROUND QUEEN BED

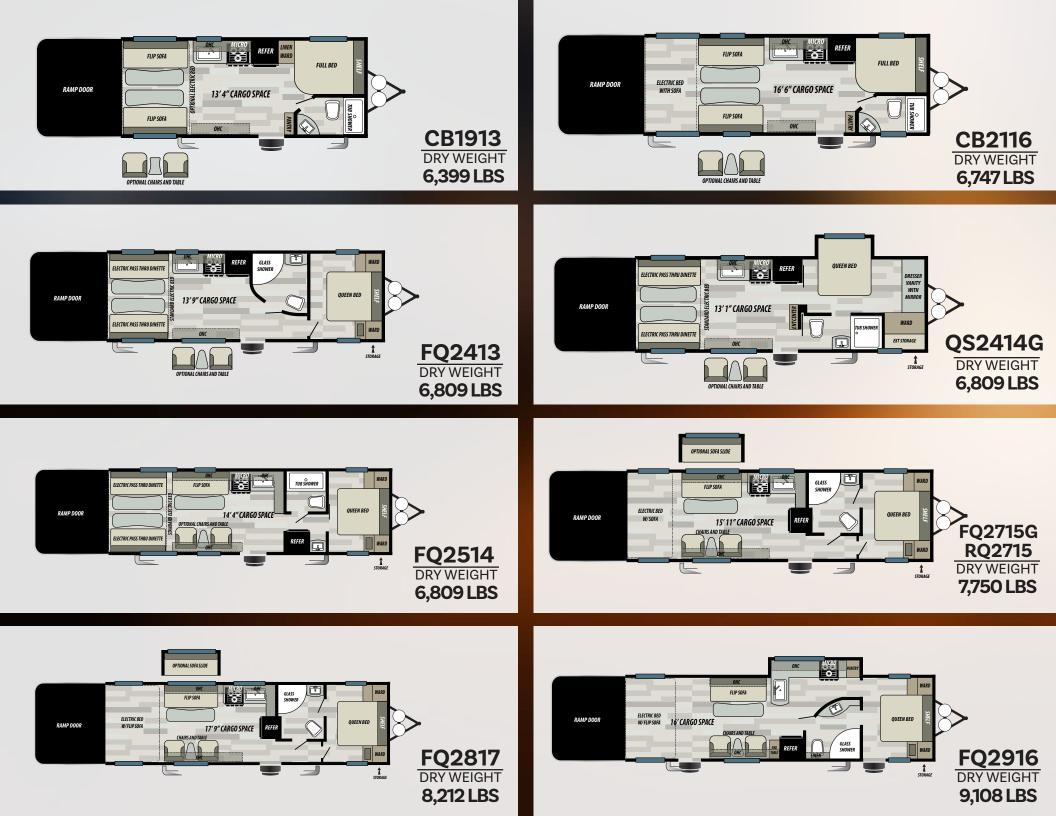
**GLASS SHOWER** 

.

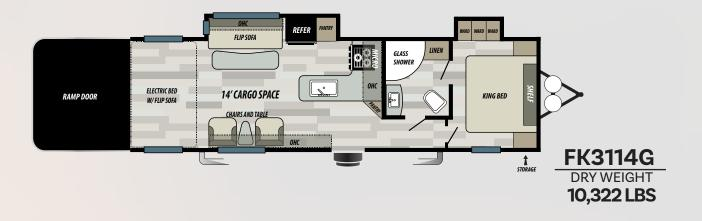
C C C C C-

19

12







	CB1913	CB2116	FQ2413	QS2414	FQ2514	FQ2715G/RQ2715	FQ2817	FQ2916	FK2917G	FK3114G	FK3016G
HITCH WEIGHT (LBS.)	853	1,099	1,087	1,080	1,207	1,092	1,174	1,415	1,360	1,630	1,505
GROSS VEHICLE WEIGHT RATING (LBS.)	9,999	9,999	9,999	9,999	9,999	9,999/10,999*	12,100	13,000	13,360	13,630	13,000
UNLOADED VEHICLE WEIGHT (LBS.)	6,399	6,747	6,859	7,274	7,099	7,750	8,212	9,479	9,108	10,322	10,051
CARGO CARRYING CAPACITY (LBS.)	3,600	3,252	3,140	2,725	2,900	2,249/3245*	3,888	3,521	4,252	3,270	2,949
EXTERIOR LENGTH (FT.)	25'7"	28' 7"	30'4"	26'11"	30'7"	33'6"	35'	35'10"	35'10"	36'10"	36'8"
EXTERIOR HEIGHT (FT.)	12'	12'	12'	12'	12'	12'7"	12'7"	12'4"	12'9"	12'9"	12'4"
FRESH WATER (GAL.)	86	146	146	86	146	146	150	150	150	150	150
GREY WATER (GAL.)	65	65	65	80	65	65	65	65	80	65	80
BLACK WATER (GAL.)	35	35	40	40	40	40	40	40	40	40	40
TIRE SIZE (IN.)	15"	15"	15"	15	15"	15"	16"	16	16"	16"	16
						F0071F0 *					

# **STANDARDS & OPTIONS**

### (CB1913, CB2116, CB2116G, FQ2413, FQ2413G, QS2414, QS2414G, FQ2514, FQ2514G, RQ2715)

### **POPULAR FEATURES**

- 60" x 80" Residential queen mattress Main bedroom
- Heated & Enclosed Tanks
- 35 Gallon Fuel Station
- 6 Gallon Gas & Electric Water Heater
- 13,500 BTU Ducted Air Conditioner
- 30,000 BTU Furnace
- 8 cu ft Double Door Refrigerator
- 102" Wide Body Construction
- BEAVER TAIL FLOOR (PER FP)
- Tie Downs Mounted to Steel
- 3,000 lb. Radius Ramp Door
- Single Electric Bed (PER FP)
- Outside Shower
- Drive-on Wheel Well (Door Side)
- Glass Shower Door
- Electronic Charging Stations (3)
- 2" Fully Insulated Floor
- AM/FM Bluetooth Radio with Interior & Exterior Speakers
- 220 watt solar panel & regulator
- Stabilizer Jacks all 4 corners
- CAPITAL Pillow Top Mattress
- LG Solid Surface Kitchen Countertop
- Aluminum Wheels
- 22" Chef's Oven with Recessed Glass Top
- Stainless Steel Appearance Appliances
- Ramp Door Patio Cables
- LED Awning Light Strip
- Friction Hinge Entry Door
- Magnetic Baggage Door Latches

# **G-SERIES PACKAGE**

- Aluma-Wall Fiberglass
- Night Shades
- Power Awning

### **AVAILABLE OPTIONS**

- 2 Chairs with Bay Window in place of C/S Sofa (PER FP)
- 4.0 Onan Generator
- 8 cu ft Double Door Refrigerator in place of 6 cu ft
- Dual 30# LP Bottles in place of 20#
  Bottles
- 1,500 Watt GO Power Inverter
- 39" LED TV in Living Room
- 28" TV in Bedroom
- 15,000 BTU Air Conditioner IPO 13,500 BTU
- Carpet Kit
- Electric Pass Through Dinette (PER FP)
- Grey Fiberglass Exterior in place of White Fiberglass
- Fiberglass Molded Front Cap
- Kenwood Audio Sound System
- Night Shades IPO mini blinds
- Power Awning with Adjustable legs Standard in G-Series
- Power Tongue Jack
- Ramp Door Playpen
- Tough Ply Flooring in Cargo Area
- Toylok Door Side
- Arctic Package Radiant Foil Insulation
   in the roof and floor

### **COMFORT & CONVENIENCE PACKAGE**

- Add-A-Wall
- Black Tank Flush
- Entry Swing Away handle
- Matching Aluminum Spare Tire
- Retractable Roof Ladder
- BBQ Hook up connection
- Water Heater Bypass

# (FQ2715G, FQ2817, FQ2817G, FQ2916, FQ2916G, FK2917G, FK3016G, FK3014G)

### **POPULAR FEATURES**

- 4.0 Onan Generator
- 35 Gallon Fuel Station
- 2 Chairs with Bay Window
- 60" x 80" Residential queen mattress (PER FP)
- RESIDENTIAL KING SIZE MATTRESS (PER FP)
- 8 cu ft Refrigerator
- Heated & Enclosed Underbelly
- 150 Gallon Fresh Water Capacity
- 60 Gallon Grey Tank (80 in T291)/ 40 Gallon Black Tank
- 10 Gallon Gas & Electric Water Heater
- 30,000 BTU Furnace
- 102" Wide Body Construction
- Tie Downs Mounted to Steel
- 3,000 lb. Radius Ramp Door
- Beaver Tail Floor
- Electric Awning with Adjustable Legs
- Electric Bed and Bottom Flip Sofa
- Outside Shower
- Drive-on Wheel Well (Door Side)
- Glass Shower Door
- Electronic Charging Stations (3)
- 2" Fully Insulated Floor
- AM/FM Bluetooth Radio with Interior & Exterior Speakers
- 220 watt solar panel & regulator
- Stabilizer Jacks all 4 corners
- CAPITAL Pillow Top Mattress
- LIGHTED LG Solid Surface Kitchen
   Countertop
- Aluminum Wheels
- 1.6 cu ft Stainless Steel Microwave
- 22" Chef's Oven with Recessed Glass Top

- Stainless Steel Appearance Appliances
- Ramp Door Patio Cables
- FRICTION HINGE ENTRY DOORS
- MAGNETIC BAGGAGE DOOR LATCHES
- LED Awning Light Strip

### **G-SERIES PACKAGE**

- Aluma-Wall Fiberglass
- Night Shades
- Power Awning
- Fender Skirts w/ Radius Auto Mold

## **POPULAR OPTIONS**

- 5.5 Onan Generator w/ 50 Amp Service and 13,500 BTU AC in bedroom
- Dual 30# LP Bottles in place of 20# Bottles
- 1,500 Watt GO Power Inverter
- Carpet Kit
- Electric Pass Through Dinette in place of electric bed sofa
- 39" LED TV in Living Room
- 28" TV in Bedroom
- Fiberglass molded front cap
- Grey Fiberglass Exterior IPO White Fiberglass
- Kenwood Audio Sound System
- Night Shades in place of mini blinds Mandatory on metal units. Standard in G-Series
- Power Tongue Jack
- Ramp Door Playpen
- Sofa Slide-out with Cabinets (Per FP)
- Tough Ply Flooring in Cargo
- Toylok Door Side
- Arctic Package Radiant Foil Insulation in

### the roof and floor

• POWER STABILIZER JACKS

### **COMFORT & CONVENIENCE PACKAGE**

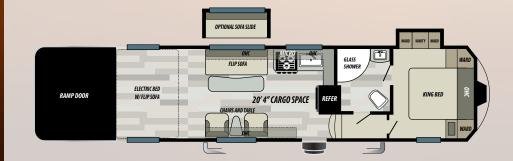
- Add-A-Wall
- Black Tank Flush
- Entry Swing Away handle
- Matching Aluminum Spare Tire
- Retractable Roof Ladder
- BBQ Hook up connection
- Water Heater Bypass
- 15,000 BTU Air Conditioner

# FIFTH WHEEL SERIES

PHANTOM GREY INTERIOR 9,640 LBS

SHOWN WITH CARPET KIT, SOFA SLIDE, AND 39" TV WITH BRACKET OPTION

# SA2816



TRATA



OPTIONAL SOFA SLIDE

SA2816G DRY WEIGHT 9,640 LBS

# **STANDARDS & OPTIONS**

# FIFTH WHEEL SERIES

#### **STANDARD FEATURES**

- 4.0 Onan Generator
- 35 Gallon Fuel Station
- 2 Chairs with Bay Window
- Residential Kioing Mattress Main bedroom
- Heated & Enclosed Tanks
- 150 Gallon Fresh Water Capacity
- 65 Gallon Grey Tank / 40 Gallon Black Tank
- 30,000 BTU Furnace
- 15,000 BTU Ducted A/C
- 8 cu ft Double Door Refrigerator
- 102" Wide Body Construction
- 1,200 lb. Tie Downs Mounted to Steel
- 3,000 lb. Radius Ramp Door
- Beaver Tail Floor
- Electric Awning with Adjustable Legs
- Electric Bed and Bottom Flip Sofa
- Outside Shower
- Glass Shower Door
- Electronic Charging Stations (2)
- 2" Fully Insulated Floor
- Kenwood Touch DVD Player with Interior & Exterior Speakers
- Black Tank Flush
- BBQ Hook up connection
- Flipped Axles
- Bedroom Slideout
- Friction Hinge Entry Door
- Magnetic Baggage Door Latches

	SA2816G	SA3320G
HITCH WEIGHT (LBS.)	2,210	2,458
GROSS VEHICLE WEIGHT RATING (LBS.)	14,210	14,999
UNLOADED VEHICLE WEIGHT (LBS.)	9,640	9,954
CARGO CARRYING CAPACITY (LBS.)	4,570	5,045
EXTERIOR LENGTH (FT.)	32'6"	36'6"
EXTERIOR HEIGHT (FT.)	13'4"	13'4"
FRESH WATER (GAL.)	150	150
GREY WATER (GAL.)	65	65
BLACK WATER (GAL.)	40	40
TIRE SIZE (IN.)	16"	16"

#### **MANDATORY OPTIONS**

- 220 watt solar panel & regulator
- Capital Pillow Top Mattress
- Lighted LG Solid Surface Kitchen Countertop
- Aluminum Wheels
- 1.6 cu ft Stainless Steel Microwave
- 22" Chef's Oven with Recessed Glass Top
- Ramp Door Patio Cables
- LED Awning Light Strip
- 10 Gallon Water Heater

#### **AVAILABLE OPTIONS**

- 5.5 Onan Generator w/ 50 Amp Service and 13,500 BTU AC in bedroom
- 1,500 Watt GO Power Inverter
- Carpet Kit
- Electric Pass Through Dinette in place of electric bed sofa
- 39" LED TV in Living Room
- 28" TV in Bedroom
- Grey Fiberglass Exterior in place of White Fiberglass
- Ramp Door Playpen
- Sofa Slide-out with Cabinets
- Tough Ply Flooring in Cargo
- Toylok Door Side
- Arctic Package Radiant Foil Insulation in the roof and floor
- Ceiling Fan



#### **COMFORT & CONVENIENCE PACKAGE**

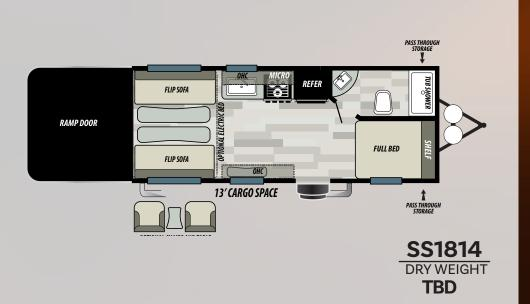
- Add-A-Wall
- Entry Swing Away handle
- Matching Aluminum Spare Tire
- Retractable Roof Ladder
- Water Heater Bypass

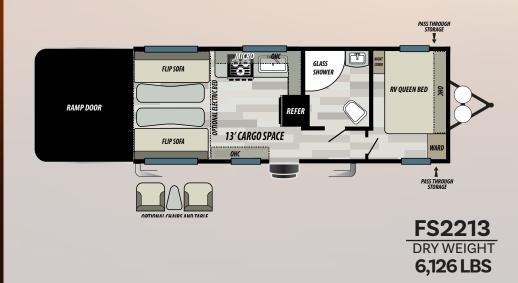
# **SPORT SERIES**

# **FS2413**

# CARBON GREY INTERIOR 6,251 LBS SHOWN WITH 2 CHAIRS

AND TABLE OPTION





580

# **STANDARDS & OPTIONS**

# SPORT SERIES

# **STANDARD FEATURES**

- Heated & Enclosed Underbelly
- 86 Gallon Fresh Water Capacity
- 40 Gallon Grey Tank / 40 Gallon Black Tank
- 6 Gallon Gas & Electric Water Heater
- 13,500 BTU Ducted Air Conditioner
- 30,000 BTU Furnace
- 8 cu ft Double Door Refrigerator
- 102" Wide Body Construction
- 1,200 lb. Tie Downs Mounted to Steel
- 3,000 lb. Radius Ramp Door
- 2" Fully Insulated Floor
- Thermafoil Countertops

# **AVAILABLE OPTIONS**

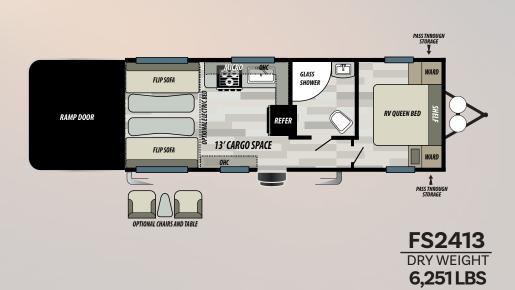
- 2 Chairs with Bay Window in place of Sofa
- Dual 30# LP Bottles in place of 20# Bottles
- 15,000 BTU Air Conditioner IPO 13,500 BTU
- Retractable Exterior Roof Ladder
- Water Heater Bypass
- Power Awning with adjustable legs
- Arctic Package Radiant Foil Insulation in the roof and floor
- 135W Solar Panel w/ Regulator

### **ENTERTAINMENT PACKAGE**

- Bluetooth stereo w/ Interior & Exterior
   Speakers
- TV Antenna w/ Booster
- Electric Charging Stations (3)

# **COMFORT AND CONVENIENCE PACKAGE**

- Black Tank Flush
- Stabilizer Jacks (4)
- Matching Aluminum Spare Tire
- Single Electric Bed
- Solar Prep
- 20 Gallon Fuel Station
- Capital Pillowtop Mattress
- Night Shades



	SS1814	FS2213	FS2413		
HITCH WEIGHT (LBS.)	TBD	918	871		
GROSS VEHICLE WEIGHT RATING (LBS.)	TBD	9,999	9,999		
UNLOADED VEHICLE WEIGHT (LBS.)	TBD	6,126	6,251		
CARGO CARRYING CAPACITY (LBS.)	TBD	3,873	3,748		
EXTERIOR LENGTH (FT.)	TBD	28'11"	30'1"		
EXTERIOR HEIGHT (FT.)	TBD	12'1"	12'1"		
FRESH WATER (GAL.)	TBD	86	86		
GREY WATER (GAL.)	TBD	40	40		
BLACK WATER (GAL.)	TBD	40	40		
TIRE SIZE (IN.)	TBD	15"	15"		

# STEAL TH

#### Specification Definitions

GVWR (Gross Vehicle Weight Rating) iS the maximum permissible weight of the unit when fully loaded. It includes all weights, inclusive of all fluids, cargo, optional equipment and accessories. For safety and product performance do NOT exceed the GVWR.

GAWR (Gross Axle Weight Rating) - is the maximum permissible weight, including cargo, fluids, optional equipment and accessories that can be safely supported by a combination of all axles.

UVW (Unloaded Vehicle Weight)\* - is the typical weight of the unit as manufactured at the factory. It includes all weight at the unit's axle(s) and tongue or pin and LP Gas. The UVW does not include cargo, fresh potable water, additional optional equipment or dealer installed accessories. \*Estimated average based on standard build optional equipment. CCC (Cargo Carrying Capacity)\*\* - is the amount of weight available for fresh potable water, cargo, additional optional equipment and accessories. CCC is equal to GVWR minus UVW. Available CCC should accommodate fresh potable water (8.3 lbs per gallon). Before filling the fresh water tank, empty the black and gray tanks to provide for more cargo capacity. \*\* Estimated average based on standard buildoptional equipment

Each Forest River RV is weighed at the manufacturing facility prior to shipping. A label identifying the unloaded vehicle weight of the actual unit and the cargo carrying capacity is applied to every Forest River RV prior to leaving our facilities. The load capacity of your unit is designated by weight, not by volume, so you cannot necessarily use all available space when loading your unit.

All information contained in this brochure is believed to be accurate at the time of publication. However, during the model year, it may be necessary to make revisions and Forest River, Inc., reserves the right to make all such changes without notice, including prices, colors, materials, equipment and specifications as well as the addition of new models and the discontinuance of models shown in this brochure. Therefore, please consult with your Forest River dealer and confirm the existence of any materials, design or specifications that are material to your purchase decision. Litho. U.S.A. FOR 1420 P/W: 2019.3.1



#### Learn More Scan this barcode using a QR Reader on your smart phone to learn more about Forest River.



FOREST RIVER INC., 255 S PEPPER AVE RIALTO, CA 92376 I (909) 873-3777 WWW.FORESTRIVERINC.COM/STEALTH I WWW.FORESTRIVERACCESSORIES.COM

#### YOUR STEALTH DEALER

#### CUSTOMER SATISFACTION



www.ForestRiverBuyLocal.com