



26DBH NATURAL

The Grey Wolf by Cherokee is engineered with impeccable quality, distinctive features, superior comfort and remarkable affordability. Grey Wolf offers our customers a chance to escape the ordinary and relax, to enjoy family and friends and to see nature in all its beauty and wonder. These special life moments are the reasons we take such pride in all we do.









26DBH

NATURAL





24RK ESPRESSO

One step into the Grey Wolf, you will notice all of the stylish details and designs. Dinette cushions and valances show a soft and elegant look. The over-sized dinette window offers you tremendous views and the security of being able to keep children in sight. These features are just a few reasons why Grey Wolf stands above the rest.







26RR

NATURAL

The Grey Wolf's smart design and remarkable attention to detail is what customers experience when they step inside. A deep level of pride goes into our work and we continue to push ourselves forward when it comes to innovation.











GREY WOLF INTERIOR FEATURES

- A Our large and spacious slide out room features comfortable dinette cushions and extra large dinette seating. Our oversized windows usher an abundance of light into the unit.
- B Our large entertainment area is accented with a beautiful faux rock wall. This feature, found in our optional Limited Package, is an attractive focal point while enjoying your favorite movie or TV program. (Shown with optional LED TV)
- C Our Upgrade Sofa, found in our Limited Package, features fold down cup holders which is an ideal location to set your favorite beverage.
- D A huge, residential pantry is featured in select models; giving you an abundance of storage for camping supplies.
- E Our Large Kitchen Skylight with Shade ushers in an abundant amount of light to help brighten the inside of your trailer and is also found in our Limited Package.
- F Grey Wolf's drop in cooktop with a glass cover found in our optional Limited Package gives a beautiful upgrade look to our spacious kitchens.
- **G** Our Beautiful Pull Out Faucet found in our XL Package, allows you extra room to clean up dishes with ease.
- H The under mount, single bowl kitchen sink serves as a large basin to wash dishes or fill large pots for cooking. An optional sink cover provides a flush surface for cooking and meal preparation.






















The graphics on the Grey Wolf are very attractive and are an eye catcher, while the lower, front diamond plate helps prevent stone chips.

GREY WOLF EXTERIOR FEATURES

- Grey Wolf's Power Awning , found in our optional Limited Package, provides an easy way to shade the exterior patio area with just a push of a button.
- J Grey Wolf's friction hinge door eliminates the bothersome door latches found on other brands. These hinge allow you to swing open the entry door at several different angles.
- K The Grey Wolf's exterior speakers and TV bracket and hook ups, found in our Limited Package, provides excellent sound quality and a place for your entertainment.
- L Tire Pressure Monitors, found in our Limited Package, is a simple and easy way to check your tire inflation before setting off on your next camping trip.
- M The radial tires also found in the optional Limited Package provide an exceptionally smooth ride.
- N The rear back up camera mount, found in the optional Core Package, allows you to install an optional rear viewing camera. This feature provides an easy way to back up into tight areas.
- The elegant LED strip lighting under the awning rail is offered in the optional Limited Package. This beautiful accent lighting provides a warm and inviting glow to your patio area.
- P The heavy duty power tongue jack, in the optional Limited Package, enables you to easily load your trailer with a push of a button.
- Q The rear travel rack, in the optional Limited Package, is an ideal location to store coolers, bicycles and any extra items that you want to take with you on your outdoor adventure.
- R The RVQ Quick Connect provides an additional exterior LP gas connection. This feature is found in our optional XL package.
- S Our Black Tank flush option found in our Value Package is a great way to make sure your black tank is thoroughly rinsed before returning home..
- T The self- adjusting brakes and quick super lube axles are two superior features found in the optional Core Package, giving you added safety and convenience.

























29BH NATURAL

The many bunkhouse models of the Grey Wolf provide different living options for families as well as couples.





GREY WOLF **STANDARDS & OPTIONS**

WINDOWS

- · Mini Blinds on All Windows
- · Hard Window Valances
- · Radius Windows
- · Safety Glass Windows

BEDROOM

- · Wardrobe Closets
- · Dual Bulb Reading Lights
- · Night Stands Each Side of Bed

KITCHEN / LIVING

- · Large Storage Doors
- · Full Extension Roller Glide Drawers
- · Monitor Panel
- · Double Door Refrigerator
- · Large Storage Drawer Under Cooktop
- · Large, Single Bowl Kitchen Sink

SLIDE OUT

- \cdot 40" Dinette (Selected Floorplans)
- · One Piece Slide Out Side Walls
- U- Shaped Dinette with Pedestal Legs on All Bunkhouse Models (Selected Floorplans)

CABINETS

- · Mocha Stained Shaker-Style Cabinets
- · Large Overhead Cabinets
- $\cdot \ \, {\sf Stainless \, Steel \, High \, Grade \, Cabinet \, Handles} \\$
- · Rounded Styled Cabinets

BATHROOM

- · Acrylic Bath Sinks (Large)
- · Shower Curtain (Tub Models)
- · Linoleum In Bath Area
- · Glass Shower Enclosure (Neo-angle shower models only)
- · Double Framed Tub Bases
- · Large, Mirrored, Medicine Cabinet

APPLIANCES

- · High Output Cook Top
- · Carousel High Output Microwave
- · Digital TV Antenna With Power Booster
- · 13.5 Air Conditioner
- · Water Heater By Pass
- · Six Gallon Turbo Water Heater

EXTERIOR

- · Large Radius Luggage Doors
- · 20 lb. LP Bottles w/Cover
- · Awning Drip Rail And Down Spouts
- · Patio Awning
- · One Piece Rubber Roof
- · Upgraded Graphics
- · Two-Toned Exterior Metal
- · Colored Front And Rear Metal
- · Outside Stereo Speakers
- · Radius Entry Door
- · Cable Hook up
- · Outside Outlet
- · Radius, Double Drop Step
- · Aerodynamic Radius Front Profile
- · Front Stone Guard

CONSTRUCTION FEATURES

- · 3/8" Walkable Roof Decking
- · Radius Truss Roof Rafters
- · 5/8" Tonque And Groove Plywood Floor
- · 2" x 3" Floor Joists
- · Powder Coated, Rust Resistant Frame
- · R7 Fiberglass Insulation
- · Linoleum Front To Back
- · Roto Cast (Seamless) Holding Tanks
- · 12" On Average Side Wall Stud
- · Galvanized Steel High Wind Bands

OPTIONS

- · Stabilizing Jacks (Std. On Slides)
- · Spare Tire w/Carrier And Cover
- 6 Gallon Gas/Electric DSI Turbo Water Heater

LIMITED

OPTIONAL CHEROKEE LIMITED PACKAGE

(See participating dealers for details)

- · Power Awning
- · Power Tongue Jack
- · Rear Flip Down Travel Rack
- · Drop in Cooktop with Glass Cover
- · Faux Rock Wall at Entertainment Center (Most Models)
- · Under Mount Sink
- · Internal LED Light Strip Above Slide Out
- · External LED Light Strip Under Awning
- · Radial Tires

· Skylight Over Tub

· High Output Oven

· Dinette Cabinet Doors

· 15 K Air Conditioning

· Gel Coated Sidewalls

· Pull out Kitchen Faucet

· Mini Outside Kitchen

(Select bunk models only)

and Over)

· 30 # LP Bottles

· Outside Shower

29DSFB only)

· Sink Cover

· Flat Screen Television Set

· Bedroom Sliding Solid Doors

· Roof Ladder (N/A on RR Models)

· Ducted Air Conditioning (Available 22'

· Outside Bar and Grill (29BH Only)

· Pack and Play Storage Door (29BH, 29VT,

· Dinette Drawers

· Black Tank Flush

Note: Not All Items Available On All Models

- · Outside TV Bracket and Hook Ups
- · High Gloss Seamless Counter Tops
- · Upgrade sofa with Built In Cup Holders
- · Kitchen Skylight with Shade
- · LED Interior Ceiling Lights
- · Upgrade Exterior Scare Light
- · Tire Pressure Monitors
- · Detachable Power Cord
- · Plywood Floors
- · Real Wood Doors and Drawers
- · Upgrade Roof Insulation
- · Upper Bunk Window

- · Screen wall (19RR, 25RR, 26RR, 27RR only)
- · Security Camera at Entry
- · Electric Stabilizer Jacks
- · 110v Refer with 1000 watt Inverter (Slide Models Only)
- · Aluminum Rims
- · Back-up Camera
- · Enclosed Tanks
- · Friction Hinge Door
- · Under Step Light
- · Wood Dinette Table
- · Solar Prep and Wiring
- · Fantastic Fan in Bathroom
- · Large Folding Assist Grab Handle
- · Night Shades
- · RVQ Quick Connect

GREY WOLF **FLOORPLANS**



17BH



19RR



22RR




23BD



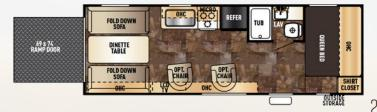
23DBH



24RK



25RL



25RR



26BH



26DBH



26RL



26RR



27RR



29BH





29DSFB



29VT

WEIGHTS & MEASURES

	17BH	19RR	22RR	23BD	23DBH	24RK	25RL	25RR	26BH	26DBH	26RL	26RR	27RR	29BH	29DSFB	29VT
DRY HITCH WEIGHT	492-LBS.	574 LBS	686-LBS.	488-LBS.	621-LBS.	703-LBS	633-LBS.	801-LBS.	402 LBS	725-LBS.	720-LBS.	775-LBS.	934-LBS.	650-LBS.	700-LBS	690-LBS
UNLOADED VEHICLE WEIGHT	4206-LBS.	4180 LBS	4871-LBS.	4804-LBS.	5380-LBS.	5252-LBS	4777-LBS.	4874-LBS.	4579 LBS	5795-LBS.	5806-LBS.	5030-LBS.	5960-LBS.	6314-LBS.	6939-LBS.	5868-LBS
AXLE WEIGHT	3676-LBS.	3568 LBS	4147-LBS.	4316-LBS.	4721-LBS.	4511-LBS	4106-LBS.	4035-LBS.	4139 LBS	5032-LBS.	5048-LBS.	4217-LBS.	4988-LBS.	5626-LBS.	6201-LBS.	5178-LBS.
SHIP WEIGHT	4168-LBS.	4142 LBS	4833-LBS.	4766-LBS.	5342-LBS.	5214-LBS	4739-LBS.	4836-LBS.	4541 LBS	5757-LBS.	5768-LBS.	4992-LBS.	5922-LBS.	6276-LBS.	6901-LBS.	5830-LBS.
GVWR W/BRAKES	7492-LBS.	7574 LBS	7686-LBS.	7488-LBS.	7621-LBS.	7703-LBS	7633-LBS.	7801-LBS.	7402 LBS	7725-LBS.	7720-LBS.	7775-LBS.	7934-LBS.	7650-LBS.	9985-LBS.	7690-LBS
CARGO CARRYING CAPACITY	3286-LBS.	3394 LBS	2815-LBS.	2684-LBS.	2241-LBS.	2451-LBS	2856-LBS.	2927-LBS.	2823 LBS	1930-LBS.	1914-LBS.	2745-LBS.	1974-LBS.	1336-LBS.	3046-LBS.	1822-LBS
EXTERIOR LENGTH	23'-4"	23'11"	27'-10"	27'-6"	29'-2"	29'-2"	27'-8"	28'1"	29'-3"	31' 7"	30'-11"	30'8"	33'4"	33'11"	34'10"	34'2"
EXTERIOR HEIGHT W/ AC	10'-6"	10'-6"	10'-6"	10'-6"	10'-6"	10'-6"	10'-6"	10'-6"	10'-6"	10'-6"	10'-6"	10'-6"	10'-6"	10'-6"	10'-6"	10'-6"
EXTERIOR WIDTH	97"	97"	96"	97"	97"	97"	97"	96"	97"	97"	97"	97"	97"	97"	97"	97"
BEDROOM INTERIOR HEIGHT	78"	78"	NA	78"	78"	78"	78"	NA	97"	78"	78"	78"	78"	78"	78"	78"
FURNACE BTU	20 BTU	20 BTU	20,000	20 BTU	20 BTU	20 BTU	20 BTU	20,000	20 BTU	20 BTU	20 BTU	20,000	20,000	20 BTU	20 BTU	20 BTU
GREY CAPACITY	38 GAL	28 GAL	38 GAL	38 GAL	38 GAL	38 GAL	38 GAL	38 GAL	38 GAL	38 GAL	38 GAL	38 GAL	38 GAL	38 GAL	38 GAL	38 GAL
BLACK CAPACITY	28 GAL	28 GAL	28 GAL	28 GAL	38 GAL	38 GAL	38 GAL	28 GAL	28 GAL	28 GAL	28 GAL	38 GAL	38 GAL	28 GAL	28 GAL	28 GAL
FRESH CAPACITY	46 GAL	46 GAL	46 GAL	46 GAL	46 GAL	46 GAL	46 GAL	46 GAL	46 GAL	46 GAL	46 GAL	46 GAL	46 GAL	46 GAL	46 GAL	46 GAL
SOFA SIZE	68"	68"	68"	68"	NA	NA	68"	N/A	68"	58"	68"	68"	N/A	58"	58"	58"
AWNING SIZE	15'	15'	15'	15'	15'	15'	15'	13'	15'	15'	15'	15'	15'	15'	15'	15'

EXPERIENCE THE FUN WITH GREY WOLF.





Forest River, Inc. encourages our customers to purchase their Forest River products from a local dealership whenever possible for the following reasons:

- Forest River, Inc. dealers are independently owned and operated businesses so priority service and scheduling is at their discretion and is often provided to customers that purchased their unit at that dealership.
- Purchasing locally allows customers to establish meaningful relationships with a dealer, enhancing the RV experience through assistance with product questions, user tips or RV regulations for your state or country, and much more!
- 3) Canadian customers must meet requirements to bring an RV purchased out of the country to their home. These requirements may involve additional inspections and certifications, taxes and fees. Your local Canadian Dealer is a professional at meeting these requirements.
- 4) Scheduling timely warranty repairs and adjustments through a local dealership provides far greater flexibility and convenience to you, the customer!

It is the goal of Forest River, Inc. that all of our RV owners fully enjoy the RV experience and that customer satisfaction meets or exceeds their expectations!



PRE-DELIVERY INSPECTION FACILITY

20,000 square feet of quality assurance. The bare essentials for a premium product. This state-of-the-art facility gives immediate daily feedback to production for quality assurance in every unit built.

Specification Definitions

GVWR (Gross Vehicle Weight Rating) - is the maximum permissible weight of the unit when fully loaded. It includes all weights, inclusive of all fluids, cargo, optional equipment and accessories. For safety and product performance do NOT exceed the GVWR.

GAWR (Gross Axle Weight Rating) - is the maximum permissible weight, including cargo, fluids, optional equipment and accessories that can be safely supported by a combination of all axles.

UVW (Unloaded Vehicle Weight)* - is the typical weight of the unit as manufactured at the factory. It includes all weight at the unit's axle(s) and tongue or pin and IP Gas. The UVW does not include cargo, fresh polable water, additional optional equipment or dealer installed accessories.

*Estimated average based on standard build optional equipment.

CCC (Cargo Carrying Capacity)** - is the amount of weight available for fresh potable water, cargo, additional optional equipment and accessories. CCC is equal to GVWR minus UVW. Available CCC should accommodate fresh potable water (8.3 lbs per gallon). Before filling the fresh water tank,

empty the black and gray tanks to provide for more cargo capacity.

** Estimated average based on standard build optional equipment

Each Forest River RV is weighed at the manufacturing facility prior to shipping. A label identifying the unloaded vehicle weight of the actual unit and the cargo carrying capacity is applied to every Forest River RV prior to leaving our facilities.

The load capacity of your unit is designated by weight, not by volume, so you cannot necessarily use all available space when loading your unit.



YOUR GREY WOLF DEALER



Learn More

Scan this barcode using a QR Reader on your smart phone to learn more about Forest River.



All illustrations and specifications contained in this literature are based on the latest product information at time of publication. Forest River reserves the right to make changes in prices, colors, materials, equipment and specifications at anytime without notice and assumes no responsibility for any error in this literature. All units are shipped F.O.B. Goshen, Indiana. CONSULT YOUR LOCAL DEALER FOR WARRANTY INFORMATION. FOR 1242 PW. 2015.09.10