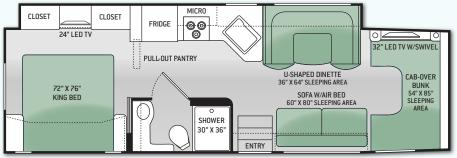
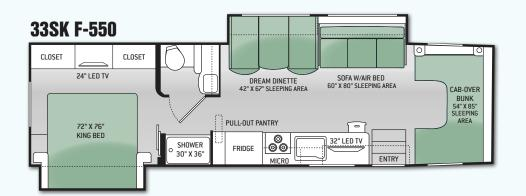
four Wind

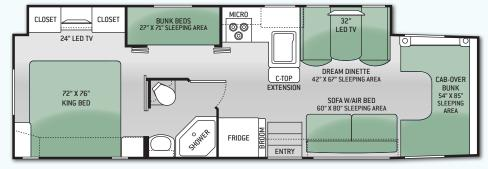
Super C F-550

33SW F-550





35SB F-550



FLOOR PLAN	33SW	35SB	35SK
Chassis	Ford	Ford	Ford
Gross Vehicle (GVWR)	19,500	19,500	19,500
Gross Combined (GCWR)	35,000	35,000	35,000
Wheel Base	255"	245"	255"
Exterior Length (w/o ladder)	34'-6"	35'-11"	36'-2"
Exterior Height (w/ AC)	11' 7"	11' 7"	11' 7"
Exterior Width (w/o mirrors)	99"	99"	99"
Interior Height (living area)	82"	82"	82"
Awning Size	20'	19'	16'
Front/Rear Fuel (gal)	40 / 28	40 / 28	40 / 28
LPG (lbs)	68.2	68.2	68.2
Fresh/Waste/Gray Water (gal)	75 / 40 / 47	75 / 40 / 40	75 / 40 / 40
Water Heater (gal)	6	6	6
Furnace (BTUs)	30,000	30,000	30,000
Exterior Storage Capacity (cu. ft.)	133	128.7	164



BLACK WALNUT FULL BODY PAINT



RUMBA FULL BODY PAINT



BONITA BEACH HD-MAX™ **∭HD**



NORTHERN LIGHTS HD-MAX™ **MHD**



CONSTRUCTION & EXTERIOR

- Ford Chassis 6.7L Power Stroke[®] V-8 Turbo Diesel with TorqShift[®] 6-Speed SelectShift[®] Automatic Transmission
- HD-MAX[™] Exterior with Graphics Package
- Automatic Hydraulic Leveling Jacks
- Flush Mount Radius Luggage Doors
- Rotocast Storage Compartments
- Power Patio Awning with Integrated LED Lighting
- Slideout Room Awning
- Frameless Windows
- Roof Ladder
- Single Electric Entrance Step
- Outside Shower

CONSTRUCTION & EXTERIOR OPTIONS

• Full Body Paint Package with Gel-Coat Sidewalls

AUTOMOTIVE & COCKPIT

- Touchscreen Dash Radio with CD Player & Back-up Monitor
- Chrome, Heated/Remote Exterior Mirrors
- Side View Camera System
- Reclining Leatherette Captain's Chairs
- Windshield Privacy Curtain
- Fiberglass Running Boards
- Keyless Entry
- Valve Stem Extenders
- Wheel Liners
- 10,000-lb. Trailer Hitch

INTERIOR

- 82" Interior Ceiling Height
- Residential Vinyl Flooring Throughout
- Metal Entry Grab Handle

Four Winds

YOUR LOCAL TMC DEALER:

(



Go RVing



- Hardware with Silver Finish
- LED Ceiling Lights
- Solar & Privacy Roller Shades
- Leatherette Sofa with Air Bed
- Leatherette U-Shaped Dinette (33SW Only)
- Dream Dinette Booth (35SB & 35SK Only)
- Solid Surface Dinette Countertop

INTERIOR OPTIONS

- Single Child Safety Tether
- Dual Child Safety Tether (35SB & 35SK Only)
- 12-volt Attic Fan in Cab-Over

KITCHEN

- 18 cu. ft. Residential Refrigerator with Inverter
- 3-Burner Gas Cooktop with Oven
- 30" Over-the-Range Microwave Oven
- Solid Surface Kitchen Countertop & Sink Covers
- Large, Double Bowl Sink
- Pantry (33SW & 35SK Only)

KITCHEN OPTIONS

• 12-volt Attic Fan (33SW & 35SB Only)

ENTERTAINMENT

- Cab-Over Entertainment Center with 32" LED TV & DVD Player on Manual Swivel (33SW Only)
- Mid-Ship Entertainment Center with 32" LED TV & DVD Player in Living Area (35SB & 35SK Only)
- 24" LED TV with DVD Player in Bedroom
- Dual 13" LED TVs with DVD Player in Bunk Beds (35SB Only)
- Exterior 32" LED TV
- Bluetooth Coach Radio System in Bedroom with Exterior Speakers
- Cable TV & Satellite Ready

ENTERTAINMENT OPTIONS

- Cab-Over Entertainment Center with 50" LED TV & Sound Bar
- Outside Kitchen with 2.5 cu. ft. Refrigerator, Sink & Portable Gas Grill (35SB Only)

BEDROOM & BATHROOM

- King Size Denver Mattress[®] Weekender
- Bedspread and Pillow Shams
- Bunk Beds in Hallway Slideout (35SB Only)
- Power Vent in Bathroom
- Porcelain Toilet
- Shower with Glass Door

ELECTRICAL & PLUMBING

- Cummins Onan® RV QG 5500 LP Generator
- Automatic Generator Start
- 50-amp Service with Detachable Shoreline Power Cord
- Automatic Shoreline-to-Generator Transfer Switch
- 1800-watt Power Inverter
- Dual 13,500 BTU Roof Air Conditioners
- Emergency Start Switch
- Dual Auxiliary House Batteries
- Battery Disconnect Switch
- 6-gallon DSI Gas/Electric Water Heater
- Water Heater Bypass System
- Heated Holding Tanks Compartment
- Systems Control Center
- *Rapid Camp*™ Wireless Control System

ELECTRICAL & PLUMBING OPTIONS

• Cummins Onan® RV QD 6000 Diesel Generator

ARUBA







IMPORTANT - PLEASE READ: This brochure reflects product design, fabrication, material, components and specifications at the date of printing, which date is disclosed on the last page. PLEASE VISIT US ONLINE AT THORMOTORCOACH.COM OR CONSULT WITH YOUR SELLING DEALERSHIP FOR THE LATEST IN STANDARDS, OPTIONS, SPECIFICATION AND TECHNICAL INFORMATION. Photographs in the brochure may depict optional equipment or may only be available in certain floor plans. Components, appliances and the chassis may have been manufactured in a calendar year before the vehicle's designated model year. All capacities are approximate. The actual length of the vehicle may differ from that indicated in the brochure due to variances in the manufacturing processes and/or installed components. All dry weights are based on standard model features and do not include optional features or equipment. Component part and appliance manufacturers issue limited warranties covering portions of the vehicle not covered under the limited warranty we issue.

RVIA



P.O. Box 1486, Elkhart, Indiana 46515 Sales Department: 800.860.5658 • Customer Service: 877.855.2867

FOURWINDS-SUPER-C.COM

