





Stepping up to Class A living has never been easier

Designed, engineered, and built to our legendary quality standards, the Winnebago® Vista® lets you enjoy the integrated layout of a Class A motorhome at a very advantageous price point. With a long list of standard and available features — including MCD roller shades, LED lighting, Primera®-covered furnishings, powered patio awning with LED light strip, and a new

powered front shade – your Vista is ready to take you practically anywhere in comfort and style.

Four slideout-equipped floorplans mean you can select the perfect Vista for your family's size and needs, while the available powered StudioLoft™ bed up front provides added sleeping capacity.

ont shade — your Vista

This brochure features the
take you practically

Vista 29VE Floorplan

Lounge

WINNEBAGO.

With plenty of Primera®-covered seating (including swivel cab seats), the Vista's spacious lounge is an ideal gathering place at day's end. The large dinette is perfect for games, while the satellite-ready 39" HDTV can make any night movie night. Tinted windows with MCD blackout roller shades put both great visibility and privacy at your fingertips.









Vista Lounge











Vista Galley

WINNEBAGO.

The fully equipped Vista galley has everything you need to feed the troops. The two-door refrigerator/ freezer keeps things cool, while the three-burner glass top range with oven and the microwave handle cooking duties. The stainless steel double sink offers plenty of room for cleanup. Two convenient pantries (29VE) make it easy to stock up for the trip.











Bedroom / Bathroom



Every Vista features a walkaround queen (29VE, 31BE) or king (27PE, 32YE) bed with nightstand or bedside storage. An available HDTV helps turn the master bedroom into a cozy retreat. Additional sleeping options abound, thanks to the comfortable sofa/bed, available powered StudioLoft™ bed, and bunk beds in the 31BE. A skylight makes the spacious bath seem even roomier, and a genuine textured glass shower door (the 27PE has a retractable screen instead) adds an extra touch of luxury.












Vista Cab





Settle into the Vista cab and take command. Comfortable Primera cab seats feature two-position armrests, lumbar support, and multi-adjustable slide/recline/swivel functions for ideal comfort on the road or in camp. The rearview monitor system, which includes a 6.2" LCD color touch screen monitor, Bluetooth®, and rear color camera, (available sideview color cameras) is compatible with Apple® and Android® devices.









The Vista makes outdoor living easy. Large lighted storage compartments keep your toys organized and close at hand. The powered patio awning with LED lighting provides shade and shelter at the touch of a button, while the available entertainment center with 32" HDTV and speakers (39" HDTV on the 29VE) lets you take in a movie while you're enjoying the breeze.





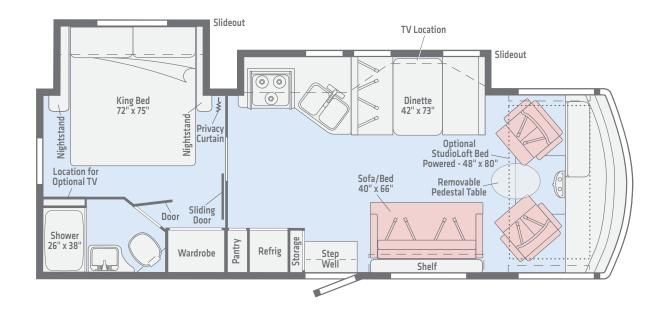


Floorplans



27PE

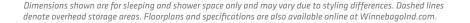
This double-slideout floorplan features a walkaround king bed as well as a large galley and lounge area.







Length 28'8"
Ext. Storage (cu. ft.) 133
Seating 6



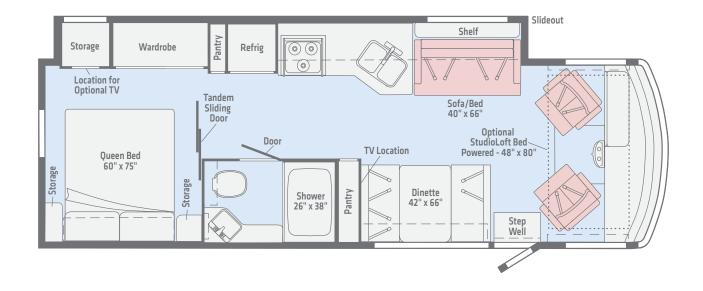


Floorplans



29VE

A full-wall slideout adds extra room inside, while the available exterior kitchen and entertainment center make outdoor living even more enticing.







Length 30'3" Ext. Storage (cu. ft.) 145 Seating 7

Dimensions shown are for sleeping and shower space only and may vary due to styling differences. Dashed lines denote overhead storage areas. Floorplans and specifications are also available online at WinnebagoInd.com.



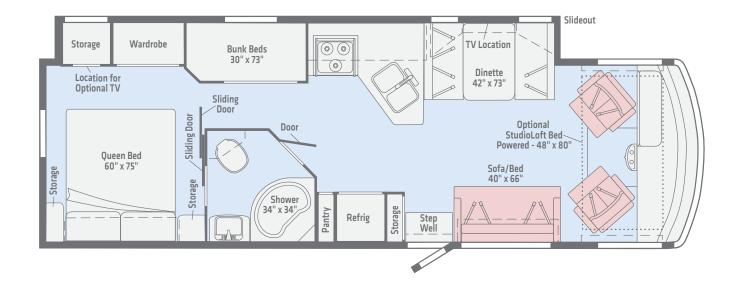


Floorplans



31BE

Sleeping options galore, including bunk beds and the available StudioLoft bed, make this full-wall slideout floorplan a favorite with families of all sizes.



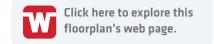




Length 32'3" Ext. Storage (cu. ft.) 147 Seating 7

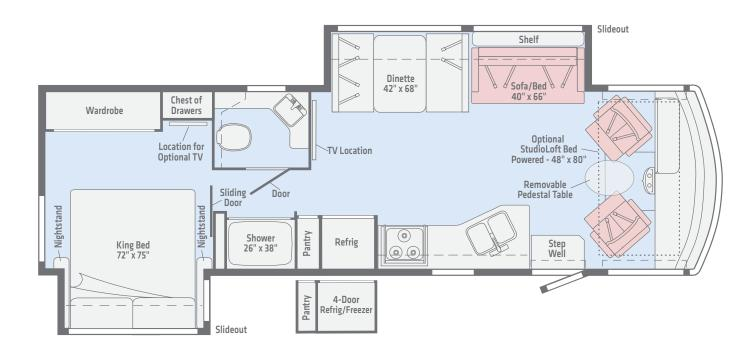
Dimensions shown are for sleeping and shower space only and may vary due to styling differences. Dashed lines denote overhead storage areas. Floorplans and specifications are also available online at WinnebagoInd.com.







32YE



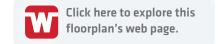


Length 32'11"
Ext. Storage (cu. ft.) 124
Seating 7



Dimensions shown are for sleeping and shower space only and may vary due to styling differences. Dashed lines denote overhead storage areas. Floorplans and specifications are also available online at WinnebagoInd.com.





Vista Exterior Graphics

Choose from two Deluxe Graphics packages.



Deep SeaDELUXE GRAPHICS



Scarlet

DELUXE GRAPHICS





Inspire









Primera

Primera Accent

Feature Fabric

Vinyl Flooring









Bedspread

Wall Board

Laminate Countertop

Backsplash

Wood







Coffee-Glazed Vienna Maple


Coffee-Glazed Honey Cherry

Winnebago® reserves the right to change décor materials and specifications without notice or obligation.





Pinnacle









Primera

Primera Accent

Feature Fabric

Vinyl Flooring









Bedspread

Wall Board

Laminate Countertop

Backsplash

Wood





Coffee-Glazed Vienna Maple

Coffee-Glazed Honey Cherry

Winnebago® reserves the right to change décor materials and specifications without notice or obligation.



Chassis





Interlocking Joints Specially engineered interlocking joints connect the floor, sidewalls, and roof where competitors often rely on simple screws to bear the weight.



Laser-Cut Tubing Precision laser cutters create precise joints in structural steel that are stronger and require less welding.


Fiberglass Roof The one-piece fiberglass roof is backed by a 10-year limited parts-and-labor roof skin warranty.

Solid Framework Structural extruded aluminum creates an extremely strong and solid frame.

Thermo-Panel® Sidewalls By layering fiberglass and high-density block foam insulation with welded aluminum support structures, we create some of the industry's strongest, most durable, and lightweight sidewalls.

Embedded Steel Metal substructures embedded into the sidewall provide solid attachment points to keep cabinets and appliances mounted securely in place.

E-coating An electrodeposition coating helps protect critical steel components.



From our smallest Class C coach to our largest diesel-pusher, coaches are built to Winnebago's legendary SuperStructure® construction design. It's a process developed and refined over more than 60 years of building some of the strongest, most durable coaches in the industry.



Kenny and Sabrina Phillips

Several years ago, it seemed like the only time Kenny and Sabrina really had together was on vacation. So Sabrina, a pulmonary/critical care physician who travels to different locations for work, and Kenny, a small business owner, decided to downsize and simplify.

Kenny sold his business and they became full-time RVers in their Winnebago Vista® LX.

As they put it, "We have laughed, loved, and experienced more in the last 12 months living in our Winnebago than we have in the last nine years."

You can learn more about Sabrina and Kenny at *WinnebagoLife.com*. You'll also find hundreds of other great stories from GoLife's outstanding contributors along with how-to articles, gear reviews, RVing tips, and much more.

To learn more about the Phillips' adventures, visit:



WinnebagoLife.com/about









Weights & Measures	27PE	29VE	31BE	32YE
Length	28'8"	30'3"	32'3"	32'11"
Exterior Height ¹	12'2"	12'2"	12'2"	12'2"
Exterior Width ²	8'5.5"	8'5.5"	8'5.5"	8'5.5"
Exterior Storage ³ (cu. ft.)	133	145	147	124
Awning Length	19'	17'	19'	17'
Interior Height	6'8"	6'8"	6'8"	6'8"
Interior Width	8'0.5"	8'0.5"	8'0.5"	8'0.5"
Freshwater Tank Capacity ⁴ (gal.)	51	70	70	64
Water Heater Capacity (gal.)	6	6	6	6
Holding Tank Capacity - Black/Gray ³ (gal.)	50/45	40/61	43/59	41/57
LP Capacity ⁵ (gal.)	18	18	18	18
Fuel Capacity (gal.)	80	80	80	80
GCWR ⁶ (lbs.)	23,000	23,000	23,000	23,000
GVWR (lbs.)	18,000	18,000	18,000	18,000
GAWR - Front (lbs.)	7,000	7,000	7,000	7,000
GAWR - Rear (lbs.)	12,000	12,000	12,000	12,000
Wheelbase	178"	190"	208"	208"
Seating Capacity	6	7	7	7

Optional Package Upgrade

Tailgate Package refrigerator, 3-drawer cabinet, LED lights, portable grill w/folding stand, Ouick-Connect LP hose, stainless steel sink, ice chest with drain plug, silverware tray, wall-mounted bottle opener, garbage bag holder, paper towel holder (29VE, requires ordering the 1000-watt inverter option)

Cooling Upgrade Package w/two AC receptacles, 50-amp. power cord, 5,500-watt Cummins Onan[®] MicroQuiet[™] gas generator (29VE, 32YE)

Ford® F53 Chassis

3-valve Triton® V10 engine SEFI, TorqShift™ **6-speed automatic transmission** w/tow/haul, 175-amp. alternator

Hydraulic brakes w/ABS

Trailer Hitch⁶ 5,000-lb. drawbar/500-lb. maximum vertical tongue weight

7-pin connector Stainless steel wheel liners Automatic hydraulic leveling jacks Rear valve stem extensions



Cab Conveniences

Radio/Rearview Monitor System 6.2" LCD color touch screen monitor, Bluetooth®, rear color camera. (available sideview color cameras) Apple® and Android® compatible

Primera® cab seats w/two-position armrests, fixed lumbar support, and multiadjustable slide/recline/swivel

3-point seat belts

Removable utility table

Chassis/house battery radio power switch

Power steering w/tilt wheel

Power mirrors w/defrost

Powered MCD blackout front shade

Driver/passenger MCD side window shades

Driver/passenger snap on vinyl closeout covers

Cruise control

Map light

Dash workstation w/USB and 12-volt powerpoint

Motor cover w/integrated snack tray Instrument panel

OPTIONAL EQUIPMENT

Video camera system w/side view activation from turn signal

Interior

39" HDTV

Video Selection System

Amplified digital TV antenna system

Satellite system ready

Tinted windows

MCD blackout roller shades

OnePlace® systems monitor

Powered roof vent

LED lights

Vinyl flooring throughout

Entrance assist handle

Framed wall mirror (NA 31BE)

Sofa/bed (29VE, 32YE)

OPTIONAL EQUIPMENT

Powered StudioLoft[™] bed (w/ladder)

Gallev

Thermoform countertops w/decorative backsplash

2-door refrigerator/freezer (29VE)

Large, 2-door refrigerator/freezer (27PE, 31BE,



Microwave oven w/touch controls

3-burner glass top range w/oven, flush with countertop

Pantry

Stainless steel double sink Powered ventilator ceiling fan

OPTIONAL EQUIPMENT

Large 4-door refrigerator/freezer w/icemaker, cold water purification system (32YE)

Bath

Thermoform countertop w/decorative backsplash

Flexible showerhead

Textured glass shower door (NA 27PE)

Shower door w/retractable screen (27PE)

Skylight

Toilet w/foot pedal

Powered roof ventilator fan

Towel rack mounted inside of door

Towel bar(s) (NA 27PE)

Towel ring(s)

Robe hook(s)

Tissue holder

Linen cabinet (32YE)

Medicine cabinet

Mirror

Specifications



Bedroom

King bed w/foam mattress and storage below (27PE, 32YE)

Queen bed w/foam mattress and storage below (29VE, 31BE)

Bedspread

Headboard

Bunk beds w/foam mattresses, mattress covers, and privacy curtain (31BE)

Powered ventilator fan (29VE, 31BE) **Room divider curtain** (27PE)

OPTIONAL EQUIPMENT

2 DVD players w/10.1" LCD monitors and headphones (31BE bunk beds)

24" HDTV (29VE, 31BE, 32YE)

32" HDTV (27PE)

Exterior

Premium high-gloss sidewall skin

Automatic entrance door steps and screen door

Powered patio awning w/LED lighting

Entertainment center 32" HDTV w/remote and speakers (27PE, 31BE, 32YE)

Entertainment center 39" HDTV w/remote and speakers (29VE)

Front mud flaps

Porch light w/interior switch

Lighted storage compartments

Ladder

Entry assist handle

PetPal leash tie down

Heating & Cooling System

15,000 BTU air conditioner w/ChillGrille™ **30,000 BTU low-profile furnace** (NA 32YE) **35,000 BTU low-profile furnace** (32YE)

Electrical System

AC/DC load center, 45-amp. converter/charger

30-amp. power cord

4,000-watt Cummins Onan® MicroQuiet™ gas generator

2 deep-cycle Marine/RV Group 24 batteries

Battery disconnect system (coach)
Automatic dual-battery charge control

Auxiliary start circuit

AC duplex receptacle

Cable TV input

Exterior antenna jack

DC receptacles

1,000-watt inverter (29VE, 31BE)

Plumbing System

Service Center colored labels, pressurized city water hookup w/diverter valve, drainage valves, 10' sewer hose

6-gallon LP water heater w/electronic ignition

Heated holding tank compartment

Permanent-mount LP tank w/gauge

On-demand water pump

TrueLevel™ holding tank monitoring system

Winterization Package water heater bypass valve and siphon tube

LPG accessory connection (patio) (29VE)

Water system filtration package

Holding tank flushing system (black tank only)

Safety

Child seat tether anchor (forward facing dinette seat)

LP, smoke, and carbon monoxide detectors 10 BC fire extinguisher

Ground fault interrupter

High-mount brake lamp

Warranty⁷

12-month/15,000-mile basic limited warranty⁸ 36-month/36,000-mile limited warranty on structure⁸

10-year limited parts-and-labor warranty on fiberglass roof skin⁸

FOOTNOTES

- The height of each model is measured to the top of the tallest standard feature and is based on the curb weight of a typically equipped unit. The actual height of your vehicle may vary by several inches depending on chassis or equipment variations. Please contact your dealer for further information.
- Floorplans feature a wide-body design over 96." In making your purchase decision, you should be aware that some states restrict access on some or all state roads to 96" in body width. Before making your purchase decision, you should confirm the road usage laws in the states of interest to you.
- The load capacity of your motorhome is designated by weight, not by volume, so you cannot necessarily use all available space when loading your motorhome.
- Capacities are based on measurements prior to tank installation. Slight capacity variations can result due to installation applications.
- Capacities shown are tank manufacturer's listed water capacity (W.C.). Actual filled LP capacity is 80% of listing due to overfilling prevention device on tank.
- Actual towing capacity is dependent on your particular loading and towing circumstances which includes the CVWR, GAWR, and CCWR as well as adequate trailer brakes. Please refer to the Operator's Manual of your wehicle for further towine information.
- 7. See separate chassis warranty.
- 8. See your dealer for complete warranty information.

NA Not Available

Not all items available in combination. See dealer for details.

Winnebago's® continuing program of product improvement makes specifications, equipment, model availability, and prices subject to change without notice. Published content reflects the most current product information at time of printing. Please consult your dealer for individual vehicle features and specifications.

